LIVING WORLD Journal of the Trinidad and Tobago Field Naturalists' Club admin@ttfnc.org



ISSN 1029-3299

# An Updated List of the Mantodea of Trinidad and Tobago, with Three New Records for Trinidad

Mark S. Greener and Mike G. Rutherford

Greener, M.S., and Rutherford, M.G. 2014. An Updated List of the Mantodea of Trinidad and Tobago, with Three New Records for Trinidad. *Living World, Journal of The Trinidad and Tobago Field Naturalists' Club*, 2014, 35-46.

Greener, M.S., and Rutherford, M.G. 2014. An Updated List of the Mantodea of Trinidad and Tobago, with Three New Records for Trinidad. *Living World, Journal of The Trinidad and Tobago Field Naturalists' Club*, 2014, 35-46.

## An Updated List of the Mantodea of Trinidad and Tobago, with Three New Records for Trinidad

## Mark S. Greener<sup>1</sup> and Mike G. Rutherford<sup>2</sup>

1. School of Life Sciences, Graham Kerr Building, University of Glasgow, Glasgow G12 8QQ, Scotland, UK.

2. University of the West Indies Zoology Museum, Department of Life Sciences, The University of the West Indies, St. Augustine, Trinidad, W.I.

Corresponding author: mark.s.greener@gmail.com

#### ABSTRACT

The collections of the University of the West Indies Zoology Museum (UWIZM) were examined and the literature was searched in order to provide an updated list of the Mantodea of Trinidad and Tobago. 216 specimens were found, three species not previously recorded from Trinidad were identified and a key of the known species was produced.

#### **INTRODUCTION**

The order Mantodea is found in both temperate and tropical habitats and contains over 2400 species from around 446 genera (Ehrmann 2002; Otte *et al.* 2005). As they are fairly charismatic insects they have been well documented but there are still many questions to be answered concerning their taxonomy, life history and distribution. Over the last 100 years there have been several publications on the Mantodea of Trinidad, however the most recent paper was only published in 1953 and since then there have been numerous changes to the nomenclature at several taxonomic levels. This paper represents the results of cataloguing the collections currently housed in the University of the West Indies Zoology Museum (UWIZM) and updating the nomenclature of the species list for Trinidad and Tobago.

In most cases mantids are consummate opportunistic ambush predators, standing motionless until suitable prey passes at which point they use their raptorial front legs to ensnare their victim. However, some species, such as *Liturgusa trinidadensis*, will actively stalk cryptic conspecifics (Prete and Mahaffey 1993). Although they usually prey on other insects, they are known to occasionally take small vertebrates such as lizards, frogs and hummingbirds (Prete and Wolfe 1992). Their efficient hunting techniques mean that they play a potentially important role in the control of insect pests (Sampaio *et al.* 2008).

Mantids show considerable variation in their morphology to facilitate their ambush hunting behaviour and camouflaging abilities and in Trinidad and Tobago a wide variety of species can be found. They vary from the stick mantids of the Thespidae to the bark mantids of the Liturgusidae, and from the dead leaf mantids of Acanthopidae to the charismatic large green mantids of Stagmatopterinae.

#### History of the collection

The Mantodea collection in the UWIZM contains specimens dating back almost a century and came together from three main sources. The oldest part is from the University of the West Indies (UWI) collection that was inherited from the Imperial College of Tropical Agriculture (ICTA). The second part of the collection came to the UWIZM from CAB International (CABI) in 2012. The final part of the mantid collections came from the Caribbean Epidemiology Centre (CAREC), previously known as the Trinidad Regional Virus Laboratory, in 2013. In general the mantids in the museum were often collected when circumstances presented themselves rather than as part of specific studies.

#### **METHODS**

The UWIZM insect collections were examined and all Mantodea gathered together. The specimens were identified through the use of keys, literature and previously identified individuals. Each specimen was then photographed, accessioned and added to the museum database.

On-line databases from various natural history collections were searched for specimens from Trinidad and Tobago and enquiries were made to the relevant staff member for further information.

The literature was reviewed for any mention of Mantodea from Trinidad and/or Tobago and information regarding which museums contained specimens was sought.

The previous species lists were tabulated allowing the change of names over time to be shown. The literature was reviewed for reference to Trinidad or Tobago within lists of Neotropical Mantodea (Agudelo *et al.* 2013; Ehrmann 2002; Jantsch 1999). Species were then reviewed

as to their probability of being in Trinidad and Tobago, with some species being removed from the final list with notes on the reason for each removal.

#### **RESULTS AND DISCUSSION**

An updated list of the mantids of Trinidad and Tobago was prepared (Table 1). The accessioned specimens can be viewed online at http://sta.uwi.edu/fst/lifesciences/ collections.asp by searching for Order Mantodea.

In the original UWI collection, the bulk of the mantid specimens were collected from the early 1920s to the mid-1940s by ICTA staff and were from in and around St. Augustine, Trinidad. Another significant contribution to the UWI collection was made by A.W. Hook who collected in the Northern Range, Trinidad in the 1990s. In total there are 126 specimens.

The CABI collection was assembled mainly from the 1950s to the 1980s and consists largely of mantids collected in and around Curepe, Trinidad. In total there were 84 specimens. From the CAREC collection there were only 6 specimens collected between 1957 and 1965, mainly from around Port of Spain.

A list of the species, locations and break down for each collection can be seen in Table 2.

The only foreign collection with specimens available on-line was the Staatliches Museum für Naturkunde Karlsruhe (SMNK) in Germany.

From the literature it was found that specimens from Trinidad and Tobago were stored at the Museu de Zoologia da Universidade de São Paulo, Brazil (Rodrigues and Cancello 2013), the Academy of Natural Sciences of Philadelphia, U.S.A., the American Museum of Natural History, New York, U.S.A., the University of Minnesota Insect Collection, U.S.A., the Natural History Museum, London, U.K. and the Muséum National d'Histoire Naturelle, Paris, France.

#### Species and name changes

Since the last species list for Trinidad was produced, the order Mantodea has had many taxonomic changes. Mantodea has relatively recently undergone modifications in the suprageneric organisation. This has resulted in several theories to the relationship of the Dictyopteran subgroups. Of the proposed hypotheses, the placement of Mantodea as being the sister group of Blattodea (including termites) has gained the strongest support from many morphological and molecular studies (e.g., Deitz *et al.* 2003; Svenson and Whiting 2004; Ware *et al.* 2008). Within Mantodea, Ehrmann (2002) categorised the group into 15 families with 48 subfamilies from the original 8 families with 28 subfamilies. Within Trinidad this re-categorised the previous 4 families and 9 subfamilies used in Kevan (1953) (as the most recent literature within Trinidad and Tobago) to 5 families and 10 subfamilies (Table 1). With the addition of the three new species, currently for Trinidad there are 5 families, 11 subfamilies, 19 genus and 19 species.

The group was first studied locally in 1906 as part of Lawrence Bruner's "Report on the Orthoptera of Trinidad, West Indies." It took almost 50 years before more research was conducted with two papers coming out in the early 1950s, Beebe et al. (1952) and Kevan (1953). Both papers add to the list of species found in Trinidad. Since 1953 there have been seven name changes to species mentioned, with three changes directly relating to Trinidad. Acanthops falcata within Trinidad has been reclassified as A. parafalcata and has created a new endemic species for Trinidad (Lombardo and Ippolito 2004). The Liturgusa genus within the Neotropics has very recently been revised and L. maya within Trinidad has been classified as a new species, L. trinidadensis (Svenson 2014). In addition, the species first described in Bruner (1906) Parastagmatoptera vitrepennis has been synonymised with P. unipunctata (Umbriaco 2011).

One missing specimen of *Pseudomiopteryx* sp. is recorded in the UWIZM collection from labels; this is a misidentification of *Bantiella trinitatis* and was included in Kevan (1953) under *B. fusca* and therefore is *B. trinitatis*.

During examination of the collections, three new species to Trinidad were identified: *Phyllovates tripunctata, Paraphotina reticulata* and *Brunneria subaptera* (see Table 1). *P. tripunctata* is also found in Brazil, Colombia, Ecuador, French Guiana, Mexico, Peru, Suriname, Jamaica and Venezuela (Agudelo *et al.* 2013). *P. reticulata* is also found in Brazil, Colombia and Venezuela (Agudelo *et al.* 2013). *B. subaptera* is also found in Argentina, Bolivia, Brazil, Paraguay and Venezuela (Agudelo *et al.* 2013). With each species also present in Venezuela, it is not surprising that they are also found in Trinidad.

Specimens of note include a *Stagmatoptera septentrionalis* collected by C.B. Williams in 1918 in San Fernando (UWIZM.2013.28.100) as it is the oldest specimen in the collection (Fig.1). There are also several figured specimens from Kevan's 1953 paper.



Fig. 1. Stagmatoptera septentrionalis collected in San Fernando in 1918.

As well as the taxonomic works mentioned previously, there have been several papers published documenting other aspects of mantids in Trinidad. Crane (1952) and Quesnel (1967) both conducted studies on the defensive behaviour of certain species and the mating and display behaviour of *Tithrone roseipennis* was studied by Barabás and Hancock (1999) and Thornham (2007).

#### CONCLUSION

Whilst a good body of work has been carried out on the mantids of Trinidad, similar studies in Tobago are very limited, with no comprehensive species list for the island and only three specimens representing two species within the UWIZM collection. Priorities for research include species lists for Tobago and the small offshore islands, further investigations on life history of the local mantids and study of their role in the ecosystem with regards to pest control. We hope that this paper helps to stimulate a resurgence in Mantodea studies in Trinidad and Tobago.

## ACKNOWLEDGEMENTS

We are grateful to the following curators for searching their collections for relevant specimens: George Beccaloni, Natural History Museum, London, UK; Reinhard Ehrmann and Alexander Riedel, Staatliches Museum für Naturkunde Karlsruhe, Germany; Geoff Hancock, Hunterian Museum, Glasgow, UK; Julio Rivera, Department of Ecology and Evolutionary Biology, University of Toronto, Canada.

**Table 1.** Species names as found in Bruner (1906), Beebe *et al.* (1952) and Kevan (1953), all species found in more recent literature listing Neotropical mantids, species realistically present in T&T with updated names and confirmed presence in Trinidad or Tobago.

<u>Bruner, L. (1906)</u>	<u>Beebe, W.,</u> <u>Crane, J. &amp;</u> <u>Hughes-Schrader,</u> <u>S. (1952)</u>	<u>McE. Kevan, D.K.</u> <u>(1953)</u>	Additions recorded from other litera- ture	litera- <u>species</u>		<u>T'bgo</u>
	<u>Mantoididae</u>	<u>Mantoididae</u>	<u>Mantoididae</u>	<u>Mantoididae</u>		
	<i>Mantoida</i> sp. Newman 1838	<i>Mantoida</i> sp. aff. <i>M. fulgidipennis</i> Westwood 1889	<i>Mantoida fulg- idipennis</i> Westwood 1889	<i>Mantoida fulg- idipennis</i> Westwood 1889	Yes	
<u>Mantidae</u>	<u>Mantidae</u>	<u>Thespidae</u>	<u>Thespidae</u>	<u>Thespidae</u>		
		Thespinae	Thespinae	<u>Thespinae</u>		
<i>Mionyx surinamus</i> (Saussure 1869)	Musonia surinama (Saussure 1869)	<i>Musonia surinama</i> (Saussure 1869)	<i>Musonia surinama</i> (Saussure 1869)	<i>Musonia surinama</i> (Saussure 1869)	Yes	
	<i>Catamusonia</i> sp. Giglio-Tos 1927	<i>Catamusonia</i> sp. Giglio-Tos 1927	Macromusonia sp. Hebard 1923	<i>Macromusonia</i> sp. Hebard 1923	Yes	
		<i>Thespis media</i> (Giglio-Tos 1916)	<i>Thespis media</i> (Giglio-Tos 1916)	<i>Thespis media</i> (Giglio-Tos 1916)	Yes	
		<u>Oligonicinae</u>	<u>Oligonicinae</u>	<u>Oligonicinae</u>		
		<i>Thesprotia maci-</i> <i>lenta</i> Saussure & Zehntner 1894	<i>Thesprotia maci-</i> <i>lenta</i> Saussure & Zehntner 1894 <sup>1</sup>			
		Thesprotia subhyali- na (Saussure 1870)	<i>Thesprotia subhyali- na</i> (Saussure 1870) <sup>2</sup>			
	<i>Thesprotia filum</i> (Lichtenstein 1796)	<i>Thesprotia filum</i> (Lichtenstein 1796)	<i>Thesprotia filum</i> (Lichtenstein 1796)	<i>Thesprotia filum</i> (Lichtenstein 1796)	Yes	
		<i>Thesprotia</i> sp. Stål 1877	<i>Thesprotia</i> sp. Stål 1877 <sup>3</sup>			
		<u>Pseudomyoptery-</u> ginae	<u>Pseudomyoptery-</u> ginae	<u>Pseudomyoptery-</u> ginae		

<u>Bruner, L. (1906)</u>	<u>Beebe, W.,</u> <u>Crane, J. &amp;</u> <u>Hughes-Schrader,</u> <u>S. (1952)</u>	<u>McE. Kevan, D.K.</u> <u>(1953)</u>	Additions recorded from other litera- ture	<u>Current name and</u> <u>species</u>	<u>T'dad</u>	<u>T'bgo</u>
		<i>Bantiella trinitatis</i> Giglio-Tos 1915	<i>Bantiella trinitatis</i> Giglio-Tos 1915	<i>Bantiella trinitatis</i> Giglio-Tos 1915	Yes	Yes
		<i>Bantiella fusca</i> Giglio-Tos 1915	<i>Bantiella fusca</i> Giglio-Tos 1915 <sup>4</sup>			
			Miopteryginae			
	Promiopteryx granadensis (Saussure 1870)		Promiopteryx granadensis (Saussure 1870) <sup>5</sup>			
			Promiopteryx simplex Giglio-Tos 1915 <sup>6</sup>			
		<i>Oligonyx</i> sp. Saussure 1869	<i>Oligonyx</i> sp. Saussure 1869 <sup>7</sup>			
<u>Hymenopodidae</u>	<u>Hymenopodidae</u>	<u>Hymenopodidae</u>	<u>Acanthopidae</u>	<u>Acanthopidae</u>		
		Acontiothespinae	Acontiothespinae	Acontiothespinae		
Acontista multicolor Saussure 1870	Acontiothespis multicolor (Saussure 1870)	Acontiothespis multicolor (Saussure 1870)	Acontista multicolor Saussure 1870	Acontista multicolor Saussure 1870	Yes	
		<i>Acontista minima</i> Giglio-Tos 1915	<i>Acontista minima</i> Giglio-Tos 1915 <sup>8</sup>			
<i>Tithrone roseipennis</i> (Saussure 1870)	<i>Tithrone roseipennis</i> (Saussure 1870)	<i>Tithrone roseipennis</i> (Saussure 1870)	<i>Tithrone roseipennis</i> (Saussure 1870)	<i>Tithrone roseipennis</i> (Saussure 1870)	Yes	
		<u>Mantidae</u>	<u>Acanthopidae</u>	<u>Acanthopidae</u>		
		Epaphroditinae	Acanthopinae	<u>Acanthopinae</u>		
<i>Acanthops</i> sp. Serville 1831	<i>Acanthops falcata</i> (Stål 1877)	<i>Acanthops falcata</i> (Stål 1877)	Acanthops parafal- cata Lombardo & Ippolito 2004	Acanthops parafal- cata Lombardo & Ippolito 2004	Yes	
<u>Mantidae</u>	<u>Mantidae</u>	<u>Mantidae</u>	<u>Mantidae</u>	<u>Mantidae</u>		
		<u>Angelinae</u>	<u>Angelinae</u>	Angelinae		
	Angela quinque- maculata (Olivier 1792)		Angela quinque- maculata (Olivier 1792)	Angela quinque- maculata (Olivier 1792)	Yes	
	<i>Angela</i> sp. Serville 1839	<i>Angela</i> sp. Serville 1839	<i>Angela</i> sp. Serville 1839 <sup>9</sup>			
		Mantinae	<u>Stagmomantinae</u>	<u>Stagmomantinae</u>		
	Stagmomantis carolina (Johannson 1763)	<i>Stagmomantis polita</i> Giglio-Tos 1917	Stagmomantis carolina (Johannson 1763)	Stagmomantis carolina (Johannson 1763)	Yes	
			Stagmomantis the- ophila Rehn 1904 <sup>10</sup>			
			Stagmomantis centralis Giglio-Tos 1917 <sup>11</sup>			
		<i>Stagmomantis</i> sp. Saussure 1869	<i>Stagmomantis</i> sp. Saussure 1869 <sup>12</sup>			

<u>Bruner, L. (1906)</u>	<u>Beebe, W.,</u> <u>Crane, J. &amp;</u> <u>Hughes-Schrader,</u> <u>S. (1952)</u>	<u>McE. Kevan, D.K.</u> <u>(1953)</u>	Additions recorded from other litera- ture	<u>Current name and</u> <u>species</u>	<u>T'dad</u>	<u>T'bgo</u>
		<u>Mantinae</u>	Stagmatopterinae	Stagmatopterinae		
	Stagmatoptera septentrionalis Saussure & Zehntner 1900	Stagmatoptera septentrionalis Saussure & Zehntner 1894	Stagmatoptera septentrionalis Saussure & Zehntner 1894	Stagmatoptera septentrionalis Saussure & Zehntner 1894	Yes	Yes
			<i>Stagmatoptera</i> <i>abdominalis</i> (Olivier 1792) <sup>13</sup>			
<i>Stagmatoptera</i> <i>praecaria</i> (Linnaeus 1758)			Stagmatoptera precaria (Linnaeus 1758) <sup>14</sup>			
			Stagmatoptera supplicaria (Stoll 1813) <sup>15</sup>			
Parastagmatoptera vitrepennis Bruner 1906	Parastagmatoptera vitrepennis Bruner 1906	Parastagmatoptera vitrepennis Bruner 1906	Parastagmatoptera unipunctata (Burmeister 1838)	Parastagmatoptera unipunctata (Burmeister 1838)	Yes	
Oxyopsis rubicunda (Stoll 1813)	Oxyopsis rubicunda (Stoll 1813)	Oxyopsis rubicunda (Stoll 1813)	Oxyopsis rubicunda (Stoll 1813)	Oxyopsis rubicunda (Stoll 1813)	Yes	
		<i>Oxyopsis</i> sp. aff. <i>O. festai</i> Giglio-Tos 1914	<i>Oxyopsis festae</i> Giglio-Tos 1914 <sup>16</sup>			
			<i>Oxyopsis saussurei</i> Giglio-Tos 1914 <sup>17</sup>			
		Vatinae	<u>Vatinae</u>	Vatinae		
	<i>Vates lobata</i> (Fabricius 1798)	<i>Vates</i> sp. aff. <i>V. lobata</i> (Fabricius 1798)	<i>Vates lobata</i> (Fabricius 1798)	<i>Vates lobata</i> (Fabricius 1798)	Yes	
			Vates pectinicornis (Stål 1877) <sup>18</sup>			
			Vates serraticornis (Stål 1877) <sup>19</sup>			
				<i>Phyllovates</i> <i>tripunctata</i> (Burmeister 1838)	Yes	
				Photinainae		
				Paraphotina reticulata (Saussure 1871)	Yes	
				Brunneria subaptera Saussure 1869	Yes	
<u>Mantidae</u>	<u>Mantidae</u>	<u>Mantidae</u>	<u>Liturgusidae</u>	<u>Liturgusidae</u>		
			<u>Liturgusinae</u>	<u>Liturgusinae</u>		

<u>Bruner, L. (1906)</u>	<u>Beebe, W.,</u> <u>Crane, J. &amp;</u> <u>Hughes-Schrader,</u> <u>S. (1952)</u>	<u>McE. Kevan, D.K.</u> <u>(1953)</u>	Additions recorded from other litera- ture	<u>Current name and</u> <u>species</u>	<u>T'dad</u>	<u>T'bgo</u>
	<i>Liturgousa</i> sp. Saussure 1869	<i>Liturgousa</i> sp. aff. <i>L. maya</i> Saussure & Zehntner 1894	<i>Liturgusa maya</i> (Saussure & Zehnt- ner 1894)	<i>Liturgusa</i> <i>trinidadensis</i> Svenson 2014	Yes	
<i>Liturgousa</i> <i>cayennensis</i> Saussure 1869			<i>Liturgusa</i> <i>cayennensis</i> (Saussure 1869) <sup>20</sup>			

## Notes:

- 1. Unlikely to be present in T&T as found in Bolivia, Paraguay and Brazil.
- 2. Found in Brazil and Kevan (1953) believes it was a misidentification of *T. filum*.
- 3. This refers to a nymph that was not identifiable to species.
- 4. This is a synonym of *B. trinitatis*.
- 5. Promiopteryx granadensis is not present in Trinidad.
- 6. Promiopteryx simplex is not present in Trinidad.
- 7. Only found in Central America and therefore unlikely to be present here. Expected to be a misidentification of *Thesprotia filum*.
- 8. Specimens in T&T are actually *A. multicolor* as *A. minima* has only been confirmed in Colombia (Agudelo 2013).
- 9. Was unsure if it was a female *A. quinquemaculata* or new species in Beebe *et al.* (1952) and Kevan (1953). Without sufficient specimens, we are unable to make the decision that this is a new species.
- 10. Unlikely to be in T&T as found in Central Southwestern America (Lombardo and Agabiti 2001).
- 11. Through examination of *Stagmomantis* within the collection and use of keys, along with doubt of presence within Venezuela, we do not expect them to be present.
- 12. This refers to a nymph that was not identifiable to species.
- 13. Only recorded from Suriname Terra (1995) and Jantsch (1999) show in T&T. 2 specimens are recorded from Arima in the Dept. Ento. Uni. of Minnesota, however through examination of the *Stagmatoptera* within the collection and use of keys, we expect them to be misidentifications of *S. septentrionalis* and therefore not present.
- 14. Due to Bruner's (1906) paper, Kevan (1953) is certain that this is a misidentification of *S. septentrionalis*.
- 15. 2 specimens are recorded from Arima in the SMNK, however through examination of the *Stagmatoptera* within the collection and use of keys, we expect them to be misidentifications of *S. septentrionalis* and therefore not present.
- 16. Unlikely to be in T&T as only 1 specimen was previously found from Ecuador (Lombardo and Agabiti 2001).
- 17. Only recorded from Suriname.
- 18. Only recorded from Panama.
- 19. Only recorded from Colombia.
- 20. This is due to misidentification in Bruner (1906) and Rehn (1935) states that the specimens from Trinidad are *L. maya* and therefore *L. trinidadensis*.

**Table 2.** Composition of the UWIZM Mantodea collections split into UWIZM, CABI and CAREC collections showing number of specimens, range of date collected and collection site for each species.


				Col	lection				
			UWI		CABI			CARE	С
Species	Num- ber in Col- lection	Date Range	Collection Site	Num- ber in Col- lection	Date Range	Collection Site	Num- ber in Col- lection	Date Range	Collec- tion Site
<i>Mantoida</i> <i>fulgidipennis</i> Westwood 1889	4	1938 - 2014	St. Augustine	4	1967 - 1972	Curepe	1	1965	P.O.S.
<i>Musonia surinama</i> (Saussure 1869)	9	1941 - 2008	St. Augustine, Tunapuna	8	1954 - 1978	Curepe, P.O.S., Di- ego Martin			
<i>Thespis media</i> (Giglio-Tos 1916)	9	1923 - 2014	St. Augustine, War- ren, Aripo Savanna	3	1971 - 1989	Curepe, Simla			
<i>Thesprotia filum</i> (Lichtenstein 1796)	4	1942	St. Augustine, Clax- ton Bay	2	1967	Curepe			
<i>Bantiella trinitatis</i> Giglio-Tos 1915	12	1941 - 2014	Maracas Valley, Mt. St. Benedict, Cumaca, Goldsbor- ough, Mayaro, Arima Valley	2	1954 - 1967	Curepe, Diego Martin			
<i>Acontista multicolor</i> Saussure 1870	13	1923 - 1999	St. Augustine, Mt. St. Benedict, Waller- field, Las Lomas, San Rafael	8	1946 - 1977	Curepe, Mayaro, St. Augustine, Tunapuna			
<i>Tithrone</i> <i>roseipennis</i> (Saussure 1870)	16	1929- 1999	Maracas Valley, Mt. St. Benedict, Morne Bleu, Blanchisseuse	5	1954 - 1989	Arima Val- ley, Aripo Savanna, Maracas Valley			
Acanthops para- falcata Lombardo & Ippolito 2004	18	1923 - 2010	St. Augustine, Simla, Trinity Hills, P.O.S., Maracas Valley	12	1953 - 1954	Curepe, Balandra, St. Augus- tine	5	1957 - 1964	P.O.S., Nariva Swamp
Angela quinquemaculata (Olivier 1792)	3	1959 - 1996	Mt. St. Benedict	3	1971	Curepe			
Stagmomantis carolina (Johannson 1763)	5	1942 - 1959	St. Augustine, Mt. St. Benedict	4	1968 - 1971	Curepe, Centeno			
Stagmatoptera septentrionalis Saussure & Zehntner 1894	21	1918 - 1990	St. Augustine, Maraval, Arima, San Fernando, Aripo Sa- vanna, Crown Point	8	1967 - 1989	Curepe, Morne Bleu, Nari- va Swamp			
Parastagmatop- tera unipunctata (Burmeister 1838)	1	2013		13	1967 - 1979	Curepe			
<i>Oxyopsis rubicun-</i> <i>da</i> (Stoll 1813)	2	1989	Maracas Valley						

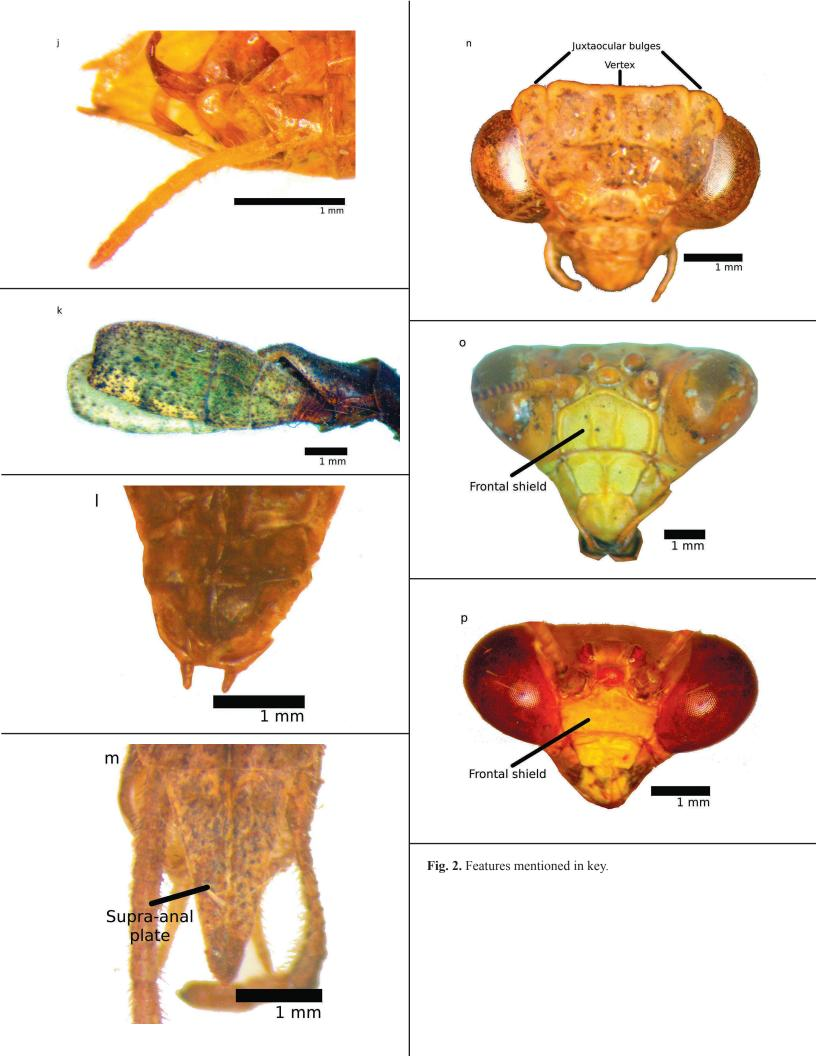
	Collection									
	UWI				CABI			CAREC		
Species	Num- ber in Col- lection	Date Range	Collection Site	Num- ber in Col- lection	Date Range	Collection Site	Num- ber in Col- lection	Date Range	Collec- tion Site	
<i>Vates lobata</i> (Fabricius 1798)	1	1959	St. Augustine	4	1981 - 1989	Curepe, Simla, Valencia				
<i>Liturgusa</i> <i>trinidadensis</i> Svenson 2014	11	1922 - 2004	St. Augustine, Lopinot Valley, Caura Valley, La Lune	4	1972 - 1979	Curepe				
Phyllovates tripunctata (Burmeister 1838)	1	1998	Trinity Hills	1	1967	Curepe				
Paraphotina reticulata (Saussure 1871)	1	1988	Mt. St. Benedict							
<i>Brunneria</i> subaptera Saussure 1869				1	1987	Aripo Savanna				

## Taxonomic Key to the Mantodea of Trinidad Mark S. Greener

The following is a dichotomous key that can be used to identify the mantids to species and is based upon work published by (Beier 1934, 1935, 1937; Giglio-Tos 1927; Terra 1995) as well as personal observations. See Figures 2, 3 and 4 for guide to terms used.

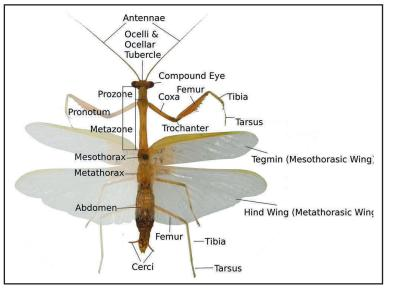
1.	Pronotum as wide as long (Fig. 2a)	
	Pronotum not as wide as long	2
2.	Homochromy with dead leaves No homochromy with dead leaves	
3.	Homochromy with lichen No homochromy with lichen	_
4.	Anterior femur with 3 discoidal spines Anterior femur with 4 discoidal spines	
5.	Pronotum with granules at lateral margins (Fig. 2c) Pronotum without granules at lateral margins (Fig. 2b)	
6.	Ocelli prominent (Fig. 2d) Ocelli not very prominent (Fig. 2e)	
7.	External spines of anterior tibia straight and spaced. Has a green elytra covering wings which are red (Fig. 2f).	Tithrone roseipennis





	5	
	External spines of anterior tibia closely packed and layered (Fig. 2g)	Acontista multicolor
8.	Posterior tibia fully round (Fig. 2h) Posterior tibia with dorsal keel (Fig. 2i)	
9.	Cerci expanded, flattened, foliaceous (Fig. 2k) Cerci rounded and not expanded (Fig. 2j)	
10.	Supra-anal plate not as long as wide (Fig. 2l) Supra-anal plate longer than wide (Fig. 2m)	
11.	Anterior tibia much less than half the length of femur	
12.	Anterior coxa as long as metazone of pronotum Anterior coxa shorter than metazone of pronotum	
13.	Juxtaocular bulges and top of vertex at same level (Fig. 2n) Juxtaocular bulges significantly higher than top of vertex which appears concave	
14.	Ocellar tubercle with projection Ocellar tubercle without projection	
15.	Lobes present on posterior legs	
16.	Eyes tapered. Eyes rounded	
17.	Tegmina of females shorter than abdomen Tegmina of females longer than abdomen	0

18. Frontal shield a little broader than tall and has 2 vertical ridges (Fig. 20)......*Stagmatoptera septentrionalis* Frontal shield narrowed transversely and has no ridges (Fig. 2p).....*Parastagmatoptera unipunctata* 



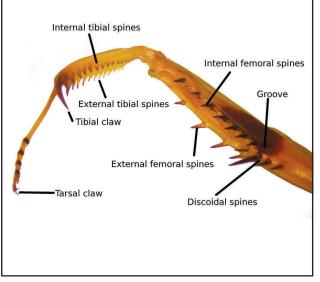


Fig. 3. Main anatomical features of mantid.

Fig. 4. Anatomical features of forehand.

#### REFERENCES

Agudelo, R., Antonio, A., Lombardo, F. and Jantsch, L.J. 2013. Checklist of the Neotropical mantids (Insecta, Dictyoptera, Mantodea). *Biota Colombiana*, 8(2): 105-148.

**Barabás, S.P.** and **Hancock, E.G.** 1999. Asymmetrical colour and wing-folding in *Tithrone roseipennis* (Saussure 1870) a Neotropical praying mantis (Mantodea, Hymenopodidae). *Tropical Zoology*, 12(2): 325-334.

Beebe, W., Crane, J. and Hughes-Schrader, S. 1952. An annotated list of the mantids (Orthoptera: Mantoidea) of Trinidad. *BWI-Zoologica: New York Zoological Society*, 37(19): 245-258.

Beier, M. 1934. Mantodea. Fam. Mantidae. Subfam. Hymenopodidae. *Genera Insectorum*, 196: 1-40.

Beier, M. 1935. Mantodea. Fam. Mantidae. Subfam. Thespinae. *Genera Insectorum*, 200: 1-35.

Beier, M. 1937. Mantodea. Fam. Mantidae. Subfam. Mantinae. *Genera Insectorum*, 203: 1-156.

**Bruner, L.** 1906. Report on the Orthoptera of Trinidad, West Indies. *Journal of the New York Entomological Society* 14, (3): 135-165.

**Crane, J.** 1952. A comparative study of innate defensive behavior in Trinidad mantids (Orthoptera, Mantoidea). *Zoologica*, 37(4): 259-293.

**Deitz, L.L., Nalepa, C.** and **Klass, K.D.** 2003. Phylogeny of the Dictyoptera re-examined (Insecta). *Entomologische Abhandlungen*, 61(1): 69-91.

Ehrmann, R. 2002. Mantodea: Gottesbeterinnen der Welt. Natur und Tier-Verlag GmbH, Münster. 519 p.

**Giglio-Tos, E.** 1927. Mantidae. *In* Das Tierreich. Walter de Gruyter & Co.: Berlin. 707 p.

**Jantsch, L.J.** 1999. Tese de Doutorado. Estudos filogeneticos em Mantodeos Americanos (Insecta: Pterygota: Mantodea). 1-142.

Kevan, D.K.M. 1953. LXXXI–A preliminary list of the Mantodea of Trinidad, BWI. *The Annals & Magazine of Natural History*, 6(71): 809-816.

**Lombardo, F.** and **Agabiti, B.** 2001. The mantids from Ecuador, with some biogeographic considerations. *Journal of Orthoptera Research*, 10(1): 89-104.

Lombardo, F. and Ippolito, S. 2004. Revision of the species of Acanthops Serville 1831 (Mantodea, Mantidae, Acanthopinae) with comments on their phylogeny. *Annals of the Entomological Society of America*, 97(6): 1076-1102.

**Otte, D., Spearman, L.A.** and **Stiewe, M.B.D.** 2005. Mantodea species file: catalog of the mantids of the world. Version 5.0/5.0. [Online]. Available at: <a href="http://Mantodea.SpeciesFile.org">http://Mantodea.SpeciesFile.org</a>> (Accessed February 2014). **Prete, F.R.** and **Mahaffey, R.J.** 1993. Appetitive responses to computer-generated visual stimuli by the praying mantis *Spho-dromantis lineola* (Burr.). *Visual Neuroscience*, 10(04): 669-679.

**Prete, F.R.** and **Wolfe, M.M.** 1992. Religious supplicant, seductive cannibal, or reflex machine? In search of the praying mantis. *Journal of the History of Biology*, 25(1): 91-136.

**Quesnel, V.** 1967. Observations on the reproductive behaviour of the mantis, *Acontiothespis multicolor*. *Living World, Journal of The Trinidad and Tobago Field Naturalists' Club*, 1967: 53-56.

**Rehn, J.A.** 1935. The Orthoptera of Costa Rica, Part I: Mantidae. *Proceedings of the Academy of Natural Sciences of Philadelphia*, 87: 167-272.

**Rodrigues, H.M.** and **Cancello, E.M.** 2013. Mantodea (Insecta) collection in the Museu de Zoologia da Universidade de São Paulo: Taxonomic and geographical coverage. *Check List,* 9(5): 957-965.

**Thornham, D.** 2007. Asymmetry in the praying mantis, *T. ro-seipennis*. p. 44-52. *In* **J. Smith**, ed. University of Glasgow Exploration Society Trinidad Expedition Report 2007. University of Glasgow, Glasgow, Scotland.

Sampaio, M.V., Bueno, V.H.P., Silveira, L.C.P. and Auad, A.M. 2008. Biological control of insect pests in the Tropics. *Encyclopedia of Life Support Systems (EOLSS)*. Oxford: EOLSS Publishers.

**Svenson, G.J.** 2014. Revision of the Neotropical bark mantis, genus Liturgusa, Saussure 1869 (Insecta, Mantodea, Liturgusini). *ZooKeys*, 390: 1-214.

**Svenson, G.J** and **Whiting, M.F.** 2004. Phylogeny of Mantodea based on molecular data: evolution of a charismatic predator. *Systematic Entomology*, 29(3): 359-370.

**Terra, P.** 1995. Revisao sistematica dos generos de louva-a-deus da regiao Neotropical (Mantodea). *Revista Brasileira de Entomologia*, 39: 13-94.

**Umbriaco, R.** 2011. Revisione sistematica del genere Parastagmatoptera, Saussure 1871 (Mantodea, Mantidae, Stagmatopterinae) con considerazioni sulla filogenesi e sulla biogeografia del taxon. Doctoral Thesis, University of Catania, Italy. [Online]. Available at http://hdl.handle.net/10761/106 (Accessed February 2014).

Ware, J.L., Litman, J., Klass, K.D. and Spearman, L.A. 2008. Relationships among the major lineages of Dictyoptera: the effect of outgroup selection on dictyopteran tree topology. *Systematic Entomology*, 33(3): 429-450.